

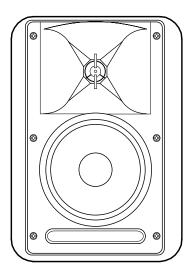
MONITOR MR4/MR4W Compact Two-Way Speaker

The MR4 (Black) and MR4W (White) are a compact two-way speaker system designed for constant-impedance systems. The 5" carbon fiber woofer mounted on a 120° x 100° constant-directivity horn, in combination with a 0.5" mylar dome tweeter, provide natural, smooth sound reproduction, ideal for use in business music systems and indoor/outdoor background music applications.

The passive crossover is designed to reduce heat dissipation and optimize the power response of the loudspeaker. Connections are made to recessed, color-coded spring-loaded terminals.

The enclosure is constructed of highdensity polystyrene, with integrated mounting points for use with the optional mounting hardware, and includes a protective perforated steel grille.

Quick-Start Guide



Safety First!

Before connecting and using the equipment, please read this Quick-Start Guide carefully and keep it for future reference.

WARNING! This equipment has been designed to be installed by qualified professionals only! There are many factors to be considered when installing professional sound reinforcement systems, including mechanical and electrical considerations, as well as acoustic coverage and performance. Mackie Industrial strongly recommends that this equipment be installed only by a professional sound installer or contractor.

- 1. Attention to the precautions Always follow the precautions provided on this Mackie Industrial product and in the instruction manual.
- 2. Water and humidity Do not use this Mackie Industrial product near water; for example, in the vicinity of a bath tub or sink, in a damp cellar, near a swimming pool, etc..

- 3. Foreign bodies and liquids Be careful not to allow any foreign bodies or liquids to get into this Mackie Industrial product.
- 4. Technical service The user should never attempt to make any repairs on this Mackie Industrial product unless otherwise indicated in the instruction manual. All repairs should be made by qualified service technicians.
- 5. Installation Do not install this Mackie Industrial product in any way that is not provided for in the instruction manual.
- 6. Stacking multiple units To prevent the danger of falling equipment, never stack multiple units of this Mackie Industrial product unless this possibility is expressly indicated in the instructions.
- 7. Respect the safety standards The entire sound system must be designed in compliance with the current standards and laws regarding electrical systems.

- 8. Specifications When installing and using this Mackie Industrial product, keep in mind the technical specifications indicated in the dedicated section of the manual.
- 9. Accessories Install and use this Mackie Industrial product only with the accessories specified by the manufacturer or supplied with the product.

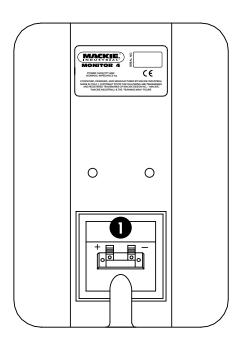
Hearing loss - Exposure to high sound levels can cause permanent hearing loss. The sound pressure level which leads to hearing loss varies considerably from one person to another, and depends on the duration of exposure. The U.S. Government's Occupational Safety and Healt Administration (OSHA) has established the maximum sound pressure levels that can be with stood without causing damage, which are shown in the table

below. According to the OSHA regulations, any exposure over the maximum limits indicated in the table can reduce the hearing capacity of a person. To prevent potentially dangerous exposure to high sound pressure levels, anyone subjected to such levels must use suitable protection. When a Mackie Industrial product capable of producing high sound levels is being used, it is therefore necessary to wear ear plugs or protective earphones when the limits shown in the table are exceeded.

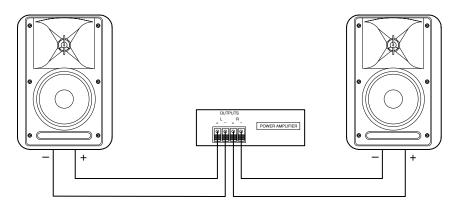
Consult the specifications provided in the instruction manual to know the maximum sound pressure (SPL) the speaker is capable of producing.

Duration per day (hours)	Sound level (dBA)	Typical example
8	90	Duo in a small club
6	92	
4	95	Subway train
3	97	
2	100	Very loud classical music
1.5	102	
1	105	Locomotive at 50 feet
0.5	110	
0.25 or less	115	Loudest parts at a rock concert





Hookup



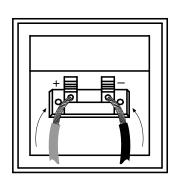
4 Ohm Stereo Connection

Rear Panel Features

1. Use these spring-loaded terminals to connect the speaker wiring.

Connections

The spring-loaded speaker terminals are designed to accept bare wire, up to a maximum of 18 gauge. Strip 1/4" of insulation off the end of the speaker wire, press in the tab, and insert the bare wire into the hole. When you release the tab, the wire is locked in place. Make sure there are no stray strands of wire outside the terminal connection.



Installation

The MONITOR MR4 can be mounted using the optional mounting brackets. These include the following:

MA5-6: Plate for suspending 4 clustered

speakers, Black

MA5-7: Speaker tilt bracket for MA5-6,

Black

MA5-9 (MA5-9W):

U-bracket, Black (White)

MA-7B (MA-7W):

Wall-mount support bracket,

Black (White)

WARNING: Consult a professional rigger or structural engineer prior to suspending loudspeakers from a structure not intended for that use. Always know the working load limit of the structure supporting the loudspeaker array. Always make sure that the rigging hardware minimum rating is at least five times the actual load.



MR4/MR4W Specifications

System:

Freq. Range (-10 dB):

75Hz-21kHz

Freq. Response (-3 dB):

160Hz-18kHz

Horz. Coverage Angle (-6 dB):

120°, averaged 800Hz-16kHz

Vert. Coverage Angle (-6 dB):

100°, averaged 800Hz-16kHz

Directivity Factor Q (DI):

5.6 (7.5), averaged 800Hz-16kHz

System Sensitivity 1:

88 dB, 1W@1m

Rated Maximum SPL:

109 dB @ 1 m (3.3 ft) peak

Rated Nominal Impedance:

 4Ω (bypassed)

System Input Power Rating 2:

60W IEC, 240W Peak

Recommended Amplifier 3:

250W

Crossover Frequency:

4.0kHz

Transducers:

Low Frequency:

5" (130 mm) carbon fiber woofer

High Frequency:

0.5" (13 mm) mylar dome tweeter, Ferrofluid® cooled

Physical:

Enclosure:

45° back angles, high density

polystyrene

Attachment Inserts:

4 integrated threaded insert points

Color: Matte black (MR4)

White (MR4W)

Grille: Matching perforated steel grille

Input Connectors:

Spring-loaded terminal

Dimensions HxWxD:

10.32 in x 7.17in x 6.57 in (262 mm x 182 mm x 167 mm)

Net Weight:

6.6 lb (3.0 kg)

Options:

MA5-6: Plate for suspending 4 clustered

speakers, Black

MA5-7: Speaker tilt bracket for MA5-6, Black

MA5-9 (MA5-9W):

U-bracket, Black (White)

MA-7B (MA-7W):

Wall-mount support bracket,

Black (White)



 $^{^1}$ Measured on-axis in the far field with 1 watt (2.00V RMS @ 4Ω) input and referenced to 1 meter distance using the inverse square law. Listed sound pressure represents an average from 300Hz to 3kHz.

 $^{^{\}rm 2}$ IEC Spectrum, peak for 2 hours with +4.5 dB crest factor.

³ Recommended Amplifier is a power capability value that should be taken as a guide.



www.mackieindustrial.com

16220 Wood-Red Road NE, Woodinville, WA 98072 USA
TEL 888.337.7404, FAX 425.487.4337, industrial@mackie.com
UK +44.1268.571.212, FAX +44.1268.570.809 +industrial@rcf-uk.com
ITALY +39.0522.354.111, FAX +39.0522.926.208 +industrial@rcf-lit

FRANCE +33.3.8546.9160, FAX +33.3.8546.9161 +rcf.commercial@wanadoo.fr GERMANY +49.2572.96042.0, FAX +49.2572.96042.10 +industrial@mackie.de

Part No. 910-190-20 Rev. C1 2/02 © 2002 Mackie Industrial. All Rights Reserved.